

DAILY BULLION REPORT

15 Apr 2024

- BULLDEX
- GOLD
- SILVER



Kedia Stocks & Commodities Research Pvt. Ltd.







BULLDEX SNAPSHOT

Commodity	Expiry	Open	High	Low	Close	% Change
MCXBULLDEX	24-Apr-24	18487.00	18782.00	18250.00	18274.00	0.21
MCXBULLDEX	27-May-24	18401.00	18766.00	18256.00	18436.00	1.19

BULLION SNAPSHOT

Commodity	Expiry	Open	High	Low	Close	% Change
GOLD	5-Jun-24	71999.00	73958.00	71704.00	71843.00	0.28
GOLD	5-Aug-24	72370.00	74175.00	71919.00	72071.00	0.26
GOLDMINI	3-May-24	71774.00	73931.00	71721.00	71857.00	0.48
GOLDMINI	5-Jun-24	71710.00	73902.00	71662.00	71803.00	0.32
SILVER	3-May-24	83239.00	86126.00	82609.00	82813.00	-0.04
SILVER	5-Jul-24	84740.00	87580.00	84131.00	84354.00	0.11
SILVERMINI	30-Apr-24	82933.00	85948.00	81712.00	82714.00	-8.96
SILVERMINI	28-Jun-24	84397.00	87450.00	84080.00	84267.00	2.51

OPEN INTEREST SNAPSHOT

Commodity	Expiry	% Change	% Oi Change	Oi Status
MCXBULLDEX	24-Apr-24	0.21	-16.02	Short Covering
MCXBULLDEX	27-May-24	1.19	29.76	Fresh Buying
GOLD	5-Jun-24	0.28	-2.44	Short Covering
GOLD	5-Aug-24	0.26	8.19	Fresh Buying
GOLDMINI	3-May-24	0.48	-16.41	Short Covering
GOLDMINI	5-Jun-24	0.32	-4.07	Short Covering
SILVER	3-May-24	-0.04	-6.49	Long Liquidation
SILVER	5-Jul-24	0.11	6.10	Fresh Buying
SILVERMINI	30-Apr-24	0.03	-8.96	Short Covering
SILVERMINI	28-Jun-24	0.19	2.51	Fresh Buying

INTERNATIONAL BULLION SNAPSHOT

Commodity	Open	High	Low	Close	% Change
Gold \$	2360.61	2372.62	2347.57	2364.98	0.66
Silver \$	28.18	28.36	27.59	28.25	1.15

RATIOS

Ratio	Price	Ratio	Price	Ratio	Price
Gold / Silver Ratio	86.75	Silver / Crudeoil Ratio	11.52	Gold / Copper Ratio	87.55
Gold / Crudeoil Ratio	10.00	Silver / Copper Ratio	100.92	Crudeoil / Copper Ratio	8.76

Disclaimer: http://bit.ly/2ziDavw





Page No. 2









Important levels for Jewellery/Bullion Dealers



Booking Price for Sellers	Booking Price for Buyers
72153.00	71533.00
72363.00	71323.00



Booking Price for Sellers	Booking Price for Buyers
83533.00	82093.00
84293.00	81333.00



Booking Price for Sellers	Booking Price for Buyers
83.67	83.31
83.89	83.09



Booking Price for Sellers	Booking Price for Buyers		
2371.70	2346.40		
2384.60	2333.50		



Booking Price for Sellers	Booking Price for Buyers
28.61	27.79
28.92	27.48

Click here for download Kedia Advisory Special Research Reports

















Disclaimer: http://bit.ly/2ziDavw

kediaadvisory.com









Page No. 3

Technical Snapshot



SELL GOLD JUN @ 72200 SL 72500 TGT 71700-71500. MCX

Observations

Gold trading range for the day is 70245-74755.

Gold rose amid Middle East tensions and Chinese economic challenges.

US expects an attack by Iran against Israel but one that would not be big enough to draw Washington into war.

Dealers in India offered discounts of up to \$17 an ounce over official domestic prices, versus last week's \$28 discount.

China's central bank controls the inflow of gold via import quotas issued to banks.

OI & Volume



GOLD AUG-JUN	228.00
GOLDMINI JUN-MAY	-54.00

Trading Levels

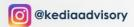
Commodity	Expiry	Close	R2	R1	PP	\$1	\$2
GOLD	5-Jun-24	71843.00	74755.00	73295.00	72500.00	71040.00	70245.00
GOLD	5-Aug-24	72071.00	74975.00	73520.00	72720.00	71265.00	70465.00
GOLDMINI	3-May-24	71857.00	74715.00	73290.00	72505.00	71080.00	70295.00
GOLDMINI	5-Jun-24	71803.00	74695.00	73250.00	72455.00	71010.00	70215.00
Gold \$		2364.98	2387.05	2376.43	2362.00	2351.38	2336.95

Disclaimer: http://bit.ly/2ziDavw













Technical Snapshot



SELL SILVER MAY @ 83800 SL 84500 TGT 83000-82400. MCX

Observations

Silver trading range for the day is 80335-87365.

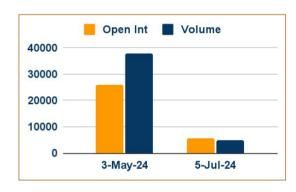
Silver pared gains on profit booking amid expectations that the Fed will maintain rates higher for longer.

The failure of ceasefire talks between Israel and Hamas, coupled with Iran's vow to retaliate for an airstrike, intensified worries.

Signs of economic recovery in China, and hopes for further stimulus measures boosted demand for the metal.

Fed's Collins eyes about two rate cuts this year

OI & Volume



Spread

SILVER JUL-MAY	1541.00
SILVERMINI JUN-APR	1553.00


Trading Levels

Commodity	Expiry	Close	R2	R1	PP	\$1	\$2
SILVER	3-May-24	82813.00	87365.00	85090.00	83850.00	81575.00	80335.00
SILVER	5-Jul-24	84354.00	88805.00	86580.00	85355.00	83130.00	81905.00
SILVERMINI	30-Apr-24	82714.00	87700.00	85210.00	83460.00	80970.00	79220.00
SILVERMINI	28-Jun-24	84267.00	88635.00	86450.00	85265.00	83080.00	81895.00
Silver \$		28.25	28.84	28.55	28.07	27.78	27.30

Disclaimer: http://bit.ly/2ziDavw











Gold prices hit a record peak as investors rushed to safe-haven investments amid Middle East tensions and Chinese economic challenges. The United States expects an attack by Iran against Israel but one that would not be big enough to draw Washington into war, a U.S. official said. Thursday's U.S. Producer Price Index (PPI) came in softer than expected, a day after March's hot Consumer Price Index (CPI).

Asia Gold: China premiums rise; soaring prices dull activity in India - China's physical gold premiums rose, driven by strong demand to shore up a depreciating yuan, while record high prices in India forced dealers to offer discounts for a sixth straight week. Dealers in India offered discounts of up to \$17 an ounce over official domestic prices, versus last week's \$28 discount. In top consumer China, dealers charged premiums of \$30-\$50 per ounce over benchmark prices, up from \$25-\$30 premiums seen last week. In Singapore, bullion was sold at between \$1.20 to \$2.20 premiums, while dealers charged premiums of \$1 to \$2 in Hong Kong. In Japan, dealers sold gold at \$0.5-\$0.75 premiums.

China PBOC Buys Gold for 17th Month as Prices Hit Record - China's central bank purchased gold for its reserves for a 17th consecutive month in March, extending a buying spree that has helped the precious metal surge to a record. The People's Bank of China's gold held rose 0.2% to 72.74 million troy ounces, the smallest increase in the run of monthly purchases since November 2022. Gold has been on a tear in the past two months, hitting records on expectations of lower US interest rates. China's official reserve assets rose to the highest since November 2015, and foreign exchange reserves rose to \$3.2457 trillion.

India's March gold imports set to drop 90% as prices surge - India's gold imports are set to plunge by more than 90% in March from the previous month to hit their lowest level since the COVID pandemic as banks cut imports after record-high prices hit demand. Lower imports by India, could limit a rally in global prices that hit a record high earlier this month on expectations that the Federal Reserve will cut interest rates this year. India's gold imports are likely to fall to 10 to 11 metric tons in March from 110 metric tons in February, said a government official. Gold imports in March 2024 are expected to be the lowest since the COVID pandemic, when air traffic restrictions limited imports and lockdowns led to the closure of jewellery shops.

Swiss Feb gold exports down on lower shipments to China, Hong Kong - Swiss gold exports in February fell month on month, coming off an eight-year high that was powered by demand ahead of China's Lunar New Year holiday, customs data showed. Swiss gold exports to India rose month on month and year on year to their highest since October 2023 as local jewellers stocked up for the wedding season. Switzerland is the world's biggest bullion refining and transit hub while India and China are the largest consumer markets. Analysts and traders expect India's gold imports to decline this month after gold prices hit a record high of \$2,194.99 on March 8.

Disclaimer: http://bit.ly/2ziDavw

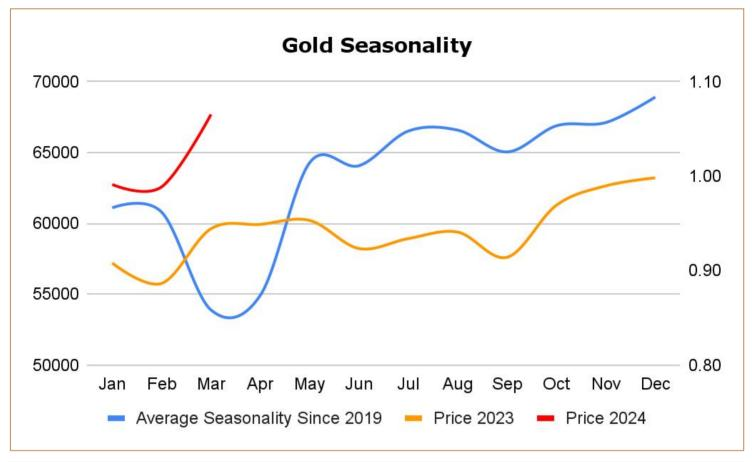
kediaadvisory.com

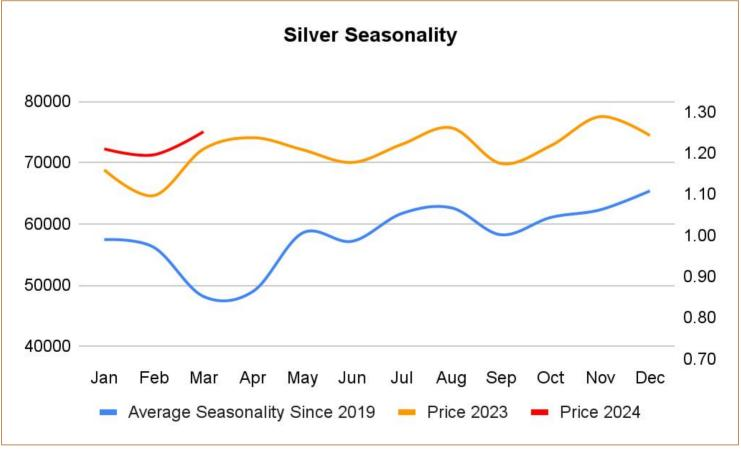












Disclaimer: http://bit.ly/2ziDavw







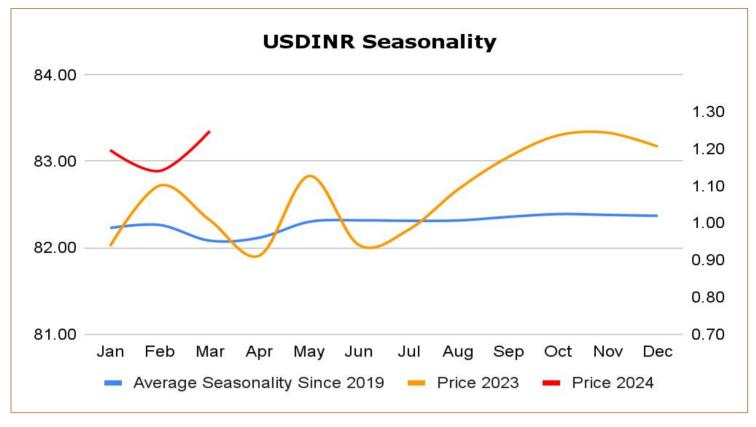




USDINR Seasonality & Economical Data







Weekly Economic Data


Date	Curr.	Data
Apr 15	EUR	Industrial Production m/m
Apr 15	USD	Core Retail Sales m/m
Apr 15	USD	Empire State Manufacturing Index
Apr 15	USD	Retail Sales m/m
Apr 15	USD	Business Inventories m/m
Apr 15	USD	NAHB Housing Market Index
Apr 16	EUR	German WPI m/m
Apr 16	EUR	Trade Balance
Apr 16	EUR	Italian Trade Balance
Apr 16	EUR	German ZEW Economic Sentiment
Apr 16	EUR	ZEW Economic Sentiment
Apr 16	USD	Building Permits
Apr 16	USD	Housing Starts

Date	Curr.	Data
Apr 17	EUR	Final Core CPI y/y
Apr 17	EUR	Final CPI y/y
Apr 17	USD	Crude Oil Inventories
Apr 17	USD	Beige Book
Apr 18	EUR	Current Account
Apr 18	EUR	German Buba Nagel Speaks
Apr 18	USD	Unemployment Claims
Apr 18	USD	Philly Fed Manufacturing Index
Apr 18	USD	FOMC Member Bowman Speaks
Apr 18	USD	FOMC Member Williams Speaks
Apr 18	USD	Existing Home Sales
Apr 18	USD	CB Leading Index m/m
Apr 18	USD	Natural Gas Storage

Disclaimer: http://bit.ly/2ziDavw

kediaadvisory.com









This Report is prepared and distributed by Kedia Stocks & Commodities Research Pvt Ltd. Our SEBI REGISTRATION NUMBER - INH000006156. for information purposes only. The recommendations, if any, made herein are expressions of views and/or opinions and should not be deemed or construed to be neither advice for the purpose of purchase or sale through KSCRPL nor any solicitation or offering of any investment /trading opportunity. These information/opinions/ views are not meant to serve as a professional investment guide for the readers. No action is solicited based upon the information provided herein. Recipients of this Report should rely on information/data arising out of their own investigations. Readers are advised to seek independent professional advice and arrive at an informed trading/investment decision before executing any trades or making any investments. This Report has been prepared on the basis of publicly available information, internally developed data and other sources believed by KSCRPL to be reliable. KSCRPL or its directors, employees, affiliates or representatives do not assume any responsibility for or warrant the accuracy, completeness, adequacy and reliability of such information/opinions/ views. While due care has been taken to ensure that the disclosures and opinions given are fair and reasonable, none of the directors, employees, affiliates or representatives of KSCRPL shall be liable for any direct, indirect, special, incidental, consequential, punitive or exemplary damages, including lost profits arising in any way whatsoever from the information/opinions/views contained in this Report. The possession, circulation and/or distribution of this Report may be restricted or regulated in certain jurisdictions by appropriate laws. No action has been or will be taken by KSCRPL in any jurisdiction (other than India), where any action for such purpose (s) is required. Accordingly, this Report shall not be possessed, circulated and/ or distributed in any such country or jurisdiction unless such action is in compliance with all applicable laws and regulations of such country or jurisdiction. KSCRPL requires such a recipient to inform himself about and to observe any restrictions at his own expense, without any liability to KSCRPL. Any dispute arising out of this Report shall be subject to the exclusive jurisdiction of the Courts in India.



KEDIA STOCKS & COMMODITIES RESEARCH PVT LTD

Mumbai, India

SEBI REGISTRATION NUMBER - INHO00006156

For more details, please contact: +91 93234 06035 / 96195 51022

Email: info@kediaadvisory.com

Regd.Off.: 1, 2, 3 & 4, 1st Floor, Tulip Bldg, Flower Valley Complex, Khadakpada Circle, Kalyan-(W), Mumbai-421301